Nanometer-Scale Dynamics of Charges Generated by Radiations in Condensed Matter

Dr. Akinori Saeki

Chapter 1. General Introduction

Nanosicence and nanotechnology have been one of the most famous terminologies in this several years for not only academic research fields but also industrial applications such as cosmetic, health care, and so on. Regarding the technology to inspect nanometer-scale topology, microscopes such as an atomic force microscope and a scanning tunneling microscope were developed and have served as the indispensable tool for the direct observation of ultra-small structure with high resolution on nanometer scale or less. Although the state-of-the-art microscope technologies provide the method to approach ultra-small structures with high-spatial resolution, their time-resolutions have not been enough to investigate the chemical and physico-chemical reactions which occur on femto-, pico-, and nano-second time scale. With respect to the spectroscopies of bulk materials without spatial resolution, ultrahigh-time resolution have been achieved with the advent of femto- or atto-second laser, which enables us to explore many kinds of chemical reactions.

The objective of the present work is to elucidate nanometer-scale dynamics of transient charges generated by radiations (photon and electron beam in this case) in condensed matter (organic solvents, polymers, and organic semiconductors). The polymers employed are a resist used as a mask in the lithography, and conjugated polymers/molecules which are expected to serve as a key material for next-generation high-informative society. Picosecond pulse radiolysis and time-resolved microwave conductivity techniques were used for the investigation of such an ultrafast nano-scale dynamics. The author developed and improved these measurement systems, and carried out experiments and computer simulations.

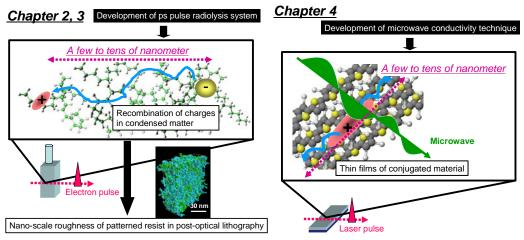


Figure 1. Graphic abstract of this thesis.

Chapter 2. Picosecond- and Nanometer- Scale Dynamics of Charges by Pulse Radiolysis

Pulse radiolysis is one of the most powerful tools to investigate ultra-fast chemical reactions induced by radiations. In order to perform direct observations of short-lived chemical intermediates and elucidate their nanometer-scale dynamics, firstly the author developed sub-ps and ps pulse radiolysis, demonstrating a significant improvement in the extension of available wavelengths, high signal-to-noise ratio, and high time-resolution (Figure 2).

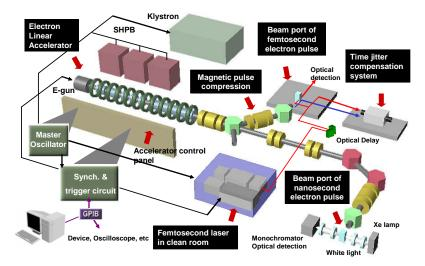


Figure 2. Schematic of subpico-, pico-, and nano-second pulse radiolysis at ISIR, Osaka University.

Using this system, secondly the author measured a geminate ion recombination in liquid alkane (Figure 3 (a)). The kinetic traces was analyzed by diffusion theory and converted to a time-evolution of spatial distribution of positive and negative charges (Figure 3(b)). The results give important information for the post-optical lithographies discussed in the next chapter.

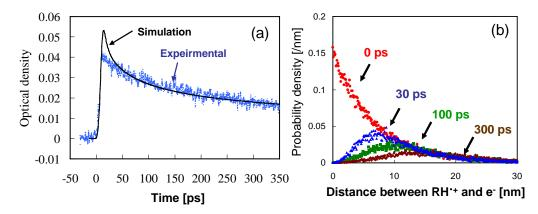


Figure 3. Kinetic trace of cation radicals in liquid n-dodecane monitored at 790 nm by ps pulse radiolysis. (b) Time evolution of distribution function obtained from fitting curve in (a). The horizontal axis indicates the distance between the cation radical (RH·⁺) and the electron (e).

Thirdly to investigate positive charge transfer from solvent radical cation to solute scavenger, the author examined the decrease of initial yield of solvent radical cations and their accelerated decays in the presence of high concentration scavenger (triethylamine). It was found that the initial yield significantly decreases with the increase of scavenger and this concentration dependence can not be explained by common diffusion theory. The author approached this issue by introducing "adjacent effect" which means immediate charge transfer without diffusion. The author formulated this effect by a statistical model and proved that the model account for the experimental observation. The author also examined this effect by developing original Monte Carlo simulation code to reproduce solvent-solute system (Figure 4). The result gave a good agreement with the experiments and indicated the charge transfer occurs in the first shell of solvent and solute.




Figure 4. Reproduction of solvent-solute mixed solution by Monte Carlo simulation. (a) Outer-view (b) (c) Inside the box. (d) One solute (TEA) and solvents which are adjacent to each other.

Chapter 3. Nanometer-scale Dynamics of Proton and Acid in Resist Polymer

The progress of electronic devices has been supported by advances in "top-down" nanolithography. The energy of the exposure source would exceed the ionization potential of resist materials at the 32-nm technology node with the deployment of extreme ultraviolet light or an electron beam (EB). Among the issues of nanoscale fabrication with chemically amplified (CA) resists which enables highly-sensitive patterning by acid catalytic reaction during post exposure bake (PEB), line edge roughness (LER) is the most serious concern. The author investigated the dynamics of proton and acid in chemically amplified resist for post-optical lithographies by original Monte Carlo simulation (Figure 5). The dynamics were reproduced on the basis of experimental results of the picosecond pulse radiolysis shown in Chapter 2, where the nanometer-scale time evolution of spatial distribution between positive and negative charges was clarified.




Figure 5. Nanomter-scale dynamics of proton, anion, and acid in EB-CA resist reproduced by Monte Carlo simulation. (a) Irradiated area (b) initial distribution of proton (green) and anion (red) (c) latent image catalyzed by proton (d) initial distribution of acid before PEB (e) latent image catalyzed by acid. (f) Superimpose of (c) and (e).

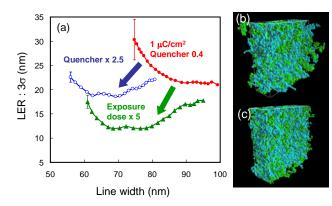


Figure 6. (a) LER dependence as a function of line width (acid diffusion). (b) Latent image which gives the minimum LER on the red line (b) and the green line (c) in (a).

The author revealed the dependence of LER of latent images on line width (acid diffusion length), exposure dose, and quencher concentration, i.e. increase of exposure dose and/or quencher gives smaller LER and minimum LER point exists during the acid diffusion process (Figure 6).

Chapter 4. Dynamics of Charge Carriers by Time-Resolved Microwave Conductivity

In order to get insight into the intrinsic nature of charge carrier mobility and dynamics in organic semiconductors, the author developed an in-situ time-resolved conductivity (TRMC) and transient optical spectroscopy (TOS) system and applied to electrode-less measurement of photoconductivity in thin films of σ and π conjugated polymers and molecules. In conventional direct-current method such as time-of-flight and field effect transistor, there are many problems e.g. interface interaction between semiconductor and metal electrodes, grain boundary, and charge injection. Oh the other hand, the TRMC technique which is an alternating-current method can eliminate these factors and reflect a nanometer-scale charge transport property.

The author investigated regioregular polythiophene (RR-PT) films upon addition to tetracyanoethylene (TCNE) as an electron acceptor, and discussed the dynamics from the viewpoints of additive concentration, film morphology, and dependence of excitation wavelength. Figure 7 (a) shows the photoconductivity signal converted to the product of quantum efficiency of charge carrier generation (ϕ) and sum of mobilitiyes ($\Sigma\mu$) upon exposure to 355 and 532 nm laser pulse. The $\phi\Sigma\mu$ increases with the TCNE concentration, meaning the increase of ϕ and/or $\Sigma\mu$. The fluorescence from RR-PT shown in Figure 7 (b) resulted in exponential-type quenching with TCME concentration, suggesting electron transfer from RR-PT to TCNE. The kinetic traces of TRMC and transient photoabsorption at ca. 465 nm coincided to each other over four order of time scale. This indicates both signals originate from the same species: positive polaron in RR-PT. The intensity of transient photoabsorption increase to some extent with TCNE concentration; however, this is not enough to account for the significant increase of $\phi\Sigma\mu$. From these experiments, the author deduced that the increase of $\phi\Sigma\mu$ is due to the increase of mobility which probably arises form the matching of molecular orbital of RR-PT and TCNE rather than the enhancement in micro-ordering of the molecules.

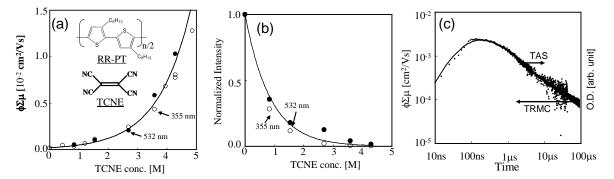


Figure 7. (a) Photocunductivity signal obtained by TRMC in the mixture films of RR-PT and TCNE upon exposure to 355 and 532 nm laser pulse. (b) Fluorescence intensity as a function of TCNE concentration. (c) Kinetic traces of TRMC and transient photoabsorption spectroscopy (TAS).

Publication List

- <u>A. Saeki</u>, S. Seki, T. Takenobu, Y. Iwasa, and S. Tagawa "Mobility and Dynamics of Charge Carrier in Rubrene Single Crystal Studied by Flash-Photolysis Microwave Conductivity and Optical Spectroscopy" *Adv. Mater.* (2008) in press
- Y. Umemoto, Y. Ie, <u>A. Saeki</u>, S. Seki, S. Tagawa, and Y. Aso "Electronegative Oligothiophenes Fully Anneleated with Hexafluorocyclopentene: Synthesis, Properties, and Intrinsic Electron Mobility" *Org. Lett.* (2008) in press
- T. Kozawa, <u>A. Saeki</u>, and S. Tagawa "Point Spread Function for the Calculation of Acid Distribution in Chemically Amplified Resists for Extreme Ultraviolet Lithography" *Appl. Phys. Express* 1 (2008) 27001-27003
- <u>A. Saeki</u>, T. Kozawa, S. Tagawa, H. B. Cao, H. Deng, and M. J. Leeson "Line edge roughness after development in a positive-tone chemically amplified resist of post-optical lithography investigated by Monte Carlo simulation and a dissolution model" *Nanotechnology* **19** (2008) 015705-015709.
- 5) H. Imahori, M. Ueda, S. Kang, H. Hayashi, S. Hayashi, H. Kaji, S. Seki, <u>A. Saeki</u>, S. Tagawa, T. Umeyama, Y. Matano, K. Yoshida, S. Isoda, M. Shiro, N. V. Tkachenko, and H. Lemmetyinen "Effects of Porphyrin Substituents on Film Structure and Photoelectrochemical Properties of Porphyrin/Fullerene Composite Clusters Electrophoretically Deposited on Nanostructured SnO₂ Electrodes" *Chem. Eur. J.* 13 (2007) 10182-10193.
- H. Yamamoto, T. Kozawa, <u>A. Saeki</u>, K. Okamoto, S. Tagawa, K. Ohmori, M. Sato, and H. Komano "Effect of Acid Diffusion and Polymer Structure on Line Edge Roughness" *Jpn. J. Appl. Phys.* 46 (2007) 6187-6190.
- <u>A. Saeki</u>, T. Kozawa, S. Tagawa, H. B. Cao, H. Deng, and M. J. Leeson "Exposure dose dependence on line edge roughness of a latent image in electron beam/extreme ultraviolet lithographies studied by Monte Carlo technique" *J. Micro/Nanolith. MEMS MOEMS* 6, (2007) 043004-1 - 043004-6.
- Y. Yamamoto, T. Fukushima, <u>A. Saeki</u>, S. Seki, S. Tagawa, N. Ishii, and T. Aida "Molecular Engineering of Coaxial Donor-Acceptor Heterojunction by Coassembly of Two Different Hexabenzocoronenes: Graphitic Nanotubes with Enhanced Photoconducting Properties" *J. Am. Chem. Soc.* **129** (2007) 9276-9277.
- Y. Koizumi, S. Seki, K. Okamoto, <u>A. Saeki</u>, and S. Tagawa "Radiation Induced One-Step One-pod Polymerization of Functional Conjugated Molecules" *J. Photopolym. Sci. Technol.* 20 (2007) 97-99.
- Y. Koizumi, S. Seki, <u>A. Saeki</u>, and S. Tagawa "Electronic properties of the charge carriers on oligofluorene backbone" *Radiat. Phys. Chem.* **76** (2007) 1337-1341.

- K. Okamoto, T. Kozawa, <u>A. Saeki</u>, Y. Yoshida, and S. Tagawa "Subpicosecond pulse radiolysis in liquid methyl-substituted benzene derivatives" *Radiat. Phys. Chem.* **76** (2007) 818-826.
- 12) <u>A. Saeki</u>, T. Kozawa, Y. Ohnishi, and S. Tagawa
 "Reactivity between biphenyl and precursor of solvated electrons in tetrahydrofuran measured by picosecond pulse radiolysis in near-ultraviolet, visible, and infrared"
 J. Phys. Chem. A **111** (2007) 1229-1235.
- 13) <u>A. Saeki</u>, S. Seki, Y. Koizumi, and S. Tagawa
 "Dynamics of photogenerated charge carrier and morphology dependence in polythiophene films studied by in-situ time-resolved microwave conductivity and transient absorption spectroscopy"
 J. Photochem. Photobiol. A 186 (2007) 158-165.
- 14) <u>A. Saeki</u>, T. Kozawa, K. Okamoto and S. Tagawa "Stroboscopic picosecond pulse radiolysis using near-ultraviolet-enhanced femtosecond continuum generated by CaF₂", *Jpn. J. Appl. Phys.* 46 (2007) 407-411.
- 15) Y. Yamamoto, T. Fukushima, Y. Suna, N. Ishii, <u>A. Saeki</u>, S. Seki, S. Tagawa, M. Taniguchi, T. Kawai, T. Aida, "Photoconductive Coaxial Nanotubes of Molecularly Connected Electron Donor and Acceptor Layers" *Science* **314** (2006) 1761-1764.
- 16) <u>A. Saeki</u>, T. Kozawa, S. Tagawa, and H. B. Cao
 "Correlation between proton dynamics and line edge roughness in chemically amplified resist for post-optical lithography"
 J. Vac. Sci. Tehcnol. B 24 (2006) 3066-3072.
- T. Kozawa, T. Shigaki, K. Okamoto, <u>A.Saeki</u>, S. Tagawa, T. Kai and T. Shimokawa "Analysis of Acid Yield Generated in Chemically Amplified Electron Beam Resist" *J. Vac. Sci. Technol. B* 24 (2006) 3055-3060.
- T. Kozawa, H. Yamamoto, <u>A. Saeki</u> and S. Tagawa "Effects of Low Energy Electrons on Pattern Formation in Chemically Amplified Resist" *J. Photopolym. Sci. Technol.* **19** (2006) 361-366.
- H. Yamamoto, T. Kozawa, K. Okamoto, <u>A. Saeki</u>, S. Tagawa, T. Ando, M. Sato and H. Komano "Reaction mechanism of fluorinated chemically amplified resists" *J. Vac. Sci. Technol. B* 24 (2006) 1833-1836.
- 20) <u>A. Saeki</u>, S. Seki, and S. Tagawa
 "Electrodeless measurement of charge carrier mobility in pentacene by microwave and optical spectroscopy
 techniques"
 J. Appl. Phys. 100 (2006) 023703-023708.
- 21) Y. Yamamoto, T. Fukushima, W. Jin, A. Kosaka, T. Hara, T. Nakamura, <u>A. Saeki</u>, S. Seki, S. Tagawa, and T. Aida, "A Glass Hook Allows Fishing of Hexa-peri-hexabenzocoronene Graphitic Nanotubes: Fabrication of a Macroscopic Fiber with Anisotropic Electrical Conduction" *Adv. Mater.* **18** (2006) 1297-1300.

- S. Fratiloiu, F. C. Grozema, Y. Koizumi, S. Seki, <u>A. Saeki</u>, S. Tagawa, S. P. Dudek, and L. D. A. Siebbeles, "Electronic Structure and Optical Properties of Charged Oligofluorenes Studied by VIS/NIR Spectroscopy and Time-Dependent Density Functional Theory" *J. Phys. Chem. B* 110 (2006) 5984-5993.
- 23) A. Acharya, S. Seki, <u>A. Saeki</u>, S. Tagawa "Photoconductivity in fullerene-doped polysilane thin films" *Synth. Met.* **156** (2006) 293-297.
- 24) <u>A. Saeki</u>, S. Seki, T. Sunagawa, K. Ushida, and S. Tagawa "Charge-carrier dynamics in polythiophene films studied by in-situ measurement of flash-photolysis time-resolved microwave conductivity (FP-TRMC) and transient optical spectroscopy (TOS)" *Phil. Mag.* 86 (2006) 1261-1276.
- 25) <u>A. Saeki</u>, T. Kozawa, S. Tagawa
 "Picosecond pulse radiolysis using femtosecond white light with a high S/N spectrum acquisition system in one beam shot"
 Nucl. Instrum. Meth. A 556 (2006) 391-396.
- 26) <u>A. Saeki</u>, T. Kozawa, S. Tagawa and H. B Cao
 "Line edge roughness of a latent image in post-optical lithography" *Nanotechnology* 17 (2006) 1543-1546.
- 27) R. Yamagami, K. Kobayashi, <u>A. Saeki</u>, S. Seki, and S. Tagawa
 "Photogenerated Hole Mobility in DNA Measured by Time-Resolved Microwave Conductivity" *J. Am. Chem .Soc.* 128 (2006) 2212-2213.
- 28) <u>A. Saeki</u>, T. Kozawa, Y. Yoshida and S. Tagawa "Multi spur effect on decay kinetics of geminate ion recombination using Monte Carlo technique " *Nucl. Instrum. Meth. B* 234 (2005) 285-290.
- 29) <u>A. Saeki</u>, T. Kozawa, S. Kashiwagi, K. Okamoto, G. Isoyama, Y. Yoshida, and S. Tagawa "Synchronization of Femtosecond UV-IR Laser with Electron Beam for Pulse Radiolysis Studies" *Nucl. Instrum. Meth. A* 546 (2005) 627-633.
- 30) T. Kozawa, K. Okamoto, <u>A. Saeki</u> and S. Tagawa
 "Effects of Dielectric Constant on Acid Generation in Chemically Amplified Resists for Post-Optical Lithography" *Jpn. J. Appl. Phys.* 44 (2005) 3908-3912.
- 31) T. Kozawa, H. Yamamoto, <u>A. Saeki</u>, and S. Tagawa
 "Proton and anion distribution and line edge roughness of chemically amplified electron beam resist" *J. Vac. Sci. Technol. B* 23 (2005) 2716-2720.
- 32) Y. Doi, <u>A. Saeki</u>, Y. Koizumi, S. Seki, K. Okamoto, T. Kozawa, and S. Tagawa "Nanopatterning of polyfluorene derivative using electron-beam lithography" *J. Vac. Sci. Technol. B* 23 (2005) 2051-2055.
- 33) A. Acharya, S. Seki, Y. Koizumi, <u>A. Saeki</u>, and S. Tagawa
 "Photogeneration of Charge Carriers and Their Transport Properties in Poly[bis(p-n-butylphenyl) silane]" *J. Phys. Chem. B* 109 (2005) 20174-20179.

- 34) <u>A. Saeki</u>, S. Seki, Y. Koizumi, T. Sunagawa, K. Ushida, and S. Tagawa "Increase of Mobility of Photogenerated Positive Charge Carriers in Polythiophene" *J. Phys .Chem. B* 109 (2005) 10015-10019.
- 35) A. Acharya, S. Seki, <u>A. Saeki</u>, Y. Koizumi and S. Tagawa
 "Study of transport properties in fullerene-doped polysilane films using flash photolysis time-resolved microwave technique "
 Chem. Phys. Lett. **404** (2005) 356-360.
- 36) S. Seki, A. Acharya, Y. Koizumi, <u>A. Saeki</u>, S. Tagawa, and K. Mochida "Mobilities of Charge Carriers in Dendrite and Linear Oligogermanes by Flash Photolysis Time-resolved Microwave Conductivity Technique" *Chem. Lett.* **34** (2005) 1690-1691.
- 37) A. Acharya, Y. Koizumi, S. Seki, <u>A. Saeki</u>, S. Tagawa, Y. Ie and Y. Aso
 "Effect of substituents on charge carrier dynamics in thiophene oligomers" *J. Photochem. Photobiol. A* 173 (2005) 161-168.
- T. Kozawa, H. Yamamoto, A. Nakano, <u>A. Saeki</u>, K. Okamoto, and S. Tagawa "Electron Dynamics in Chemically Amplified Resists" *J. Photopolym. Sci .Technol.* 17 (2004) 449-452.
- 39) S. Seki, S. Tsukuda, K. Maeda, Y. Matsui, <u>A. Saeki</u>, and S. Tagawa
 "Inhomogeneous Distribution of Crosslinks in Ion Tracks in Polystylene and Polysilanes" *Phys. Rev. B* 70 (2004) 144203-144210.
- 40) S. Tsukuda, S. Seki, <u>A. Saeki</u>, T. Kozawa, S. Tagawa, M. Sugimoto, A. Idesaki, S. Tanaka "Precise Control of Nanowire Formation Based on Polysilane for Photoelectronic Device Application" *Jpn. J. Appl. Phys.* 43 (2004) 3810-3814.
- 41) T. Kozawa, <u>A. Saeki</u> and S. Tagawa
 "Modelling and Simulation of Chemically Amplified Electron Beam, X-ray and EUV Resist Processes" *J. Vac. Sci. Technol. B* 22 (2004) 3489-3492.
- 42) <u>A. Saeki</u>, T. Kozawa, Y. Yoshida, and S. Tagawa
 "Adjacent Effect on Positive Charge Transfer from Radical Cation of n-Dodecane to Scavenger Studied by
 Picosecond Pulse Radiolysis, Statistical Model, and Monte Carlo Simulation"
 J. Phys. Chem. A 108 (2004) 1475-1481.
- 43) Y. Koizumi, S. Seki, A. Acharya, <u>A. Saeki</u>, and S. Tagawa
 "Delocalization of Positive and Negative Charge Carriers on Oligo- and Poly-fluorenes Studied by Low-Temperature Matrix Isolation Technique" *Chem. Lett.* 33 (2004) 1290-1291.
- 44) T. Kozawa, <u>A. Saeki</u>, A. Nakano, Y. Yoshida, and S. Tagawa "Relation between spatial resolution and reaction mechanism of chemically amplified resists for electron beam lithography" *J. Vac. Sci. Technol. B* 21 (2003) 3149-3152.

- T. Kawaguchi, S. Seki, K. Okamoto, <u>A. Saeki</u>, Y. Yoshida, S. Tagawa "Pulse Radiolysis Study of Radical Cations of Polysilanes" *Chem. Phys. Lett.* **374** (2003) 353-357.
- K. Okamoto, <u>A. Saeki</u>, T. Kozawa, Yoichi Yoshida, and S. Tagawa
 "Subpicosecond Pulse Radiolysis Study of Geminate Ion Recombination in Liquid Benzene" *Chem. Lett.* **32** (2003) 834-835.
- 47) <u>A. Saeki</u>, T. Kozawa, Yoichi Yoshida and S. Tagawa
 "Study on Radiation-Induced Reaction in Microscopic Region for Basic Understanding of Electron Beam Patterning in Lithographic Process (II) --Relation between Resist Space Resolution and Space Distribution of Ionic Species--"
 Jpn. J. Appl. Phys. 41 (2002) 4213-4216.
- 48) T. Kozawa, <u>A. Saeki</u>, Y. Yoshida and S. Tagawa
 "Study on Radiation-Induced Reaction in Microscopic Region for Basic Understanding of Electron Beam Patterning in Lithographic Process (I) -- Development of Subpicosecond Pulse Radiolysis and Relation between Space Resolution and Radiation-Induced Reactions of Onium Salt -- "
 Jpn. J. Appl. Phys. 41 (2002) 4208-4212.
- 49) <u>A. Saeki</u>, T. Kozawa, Y. Yoshida, S. Tagawa
 "Study on geminate ion recombination in liquid dodecane using pico- and subpicosecond pulse radiolysis" *Radiat. Phys. Chem.* **60** (2001) 319-322.
- 50) Y. Yoshida, Y. Mizutani, T. Kozawa, <u>A. Saeki</u>, S. Seki, S. Tagawa, K. Ushida "Development of laser-synchronized picosecond pulse radiolysis system" *Radiat. Phys. Chem.* **60** (2001) 313-318.